MC-6C BOOKSHELF SPEAKER



When floor-standing speakers can't be used, the MC-6C is the answer.

With its 6½-inch aluminum cone woofer and 1-inch aluminum dome tweeter, the MC-6C is capable of satisfying even the most demanding listener featuring RDAB

Technology. Add an MC Series subwoofer to a pair of MC-6C's and get the power and output capability of a tower speaker with the placement convenience of a bookshelf speaker.





SPECIFICATIONS

MODEL NAME:

MC-6C

SYSTEM TYPE:

Bookshelf Speaker

SERIES

MC Series

FREQUENCY RESPONSE

 $60Hz - 20kHz \pm 3dB$

SENSITIVITY

86dB (2.83 Volts @ 1 Meter)

RECOMMENDED POWER

50-120 Watts

DRIVE UNITS

- (1) 61/2" (165mm) Aluminum Woofer
- (1) 1" (25mm) Silk Dome Tweeter

TWEETER PROTECTION

Yes

CROSSOVER FREQUENCY

3,000 Hz

CROSSOVER

12dB/Octave

IMPEDANCE

6 Ohms

CABINET

Black Oak Woodgrain

GRILLE

Black Cloth

DIMENSIONS

7³/₄" W x 12¹/₂" H x 8³/₄" D (197mm W x 318mm H x 222mm D)

WEIGHT

17 lbs. (7.71 kg)

WARRANTY

5 Years*

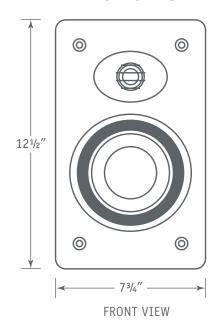
*Warranted for 5 (five) years from date of purchase to be free from defects and workmanship. For more information see your RBH dealer.




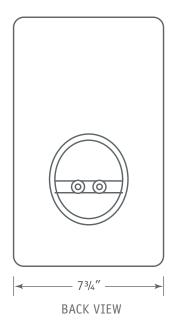
High Performance Home Audio Redefining the Way You Experience Sound™

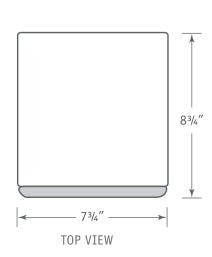


DIMENSIONS









MATCHING SPEAKERS

TOWERS: MC-6CT BOOKSHELF: MC-4C

CENTER CHANNELS: MC-414C and MC-616C

SURROUND: MC-44C

Specifications are subject to change. For the most current information visit us online at www.rbhsound.com.